

What is 29 Hollywood Ave, Titirangi Worth to You?

Method of Sale:

A **DEADLINE SALE** has been chosen by our vendors as their method of choice. I know for buyers that choosing a method without a price can pose challenges, similar to price by negotiation these methods allow the current market to determine the final sale price. To help you with deciding what **29 Hollywood Ave** is worth to you, we have included recent sales from the area.

Our Property Owner:

The Owners are genuinely motivated to sell their property and move on to the next stage in their property journey. Your feedback in what YOU would pay for their property is valuable as it will help them to determine what their property is worth. A property is worth what someone will pay for it.

Determining Value:

Deciding what you would pay to make this home yours is largely subjective and doesn't lead to a right or wrong answer. It is determined by a number of factors and will change for each person viewing it. Things such as finance, first impressions, value for money, personal circumstances, other properties you have seen, lost out on or made offers on will all help you to determine the price you would be willing to pay to own this home.

YOUR HOMEWORK - HOW TO USE THIS GUIDE:

We have selected the following properties because they have characteristics that match the property being sold (please note the date of the sale). This could be location, style, floor area, number of bedrooms, views, age, land size. We would expect this property to be somewhere within the vicinity of the sales range these properties offer. Look at each of the photos and google the properties we have suggested and compare them with the property we are selling. This will help you decide whether **YOU SEE** value below, above or at that level. The market will always dictate the final price, but we trust this document helps you to work out whether your budget will fit?

We are very happy to keep in touch with you once a property has sold with the sale price or to chat to you about recent sales in the area if you would like more information. Obviously, as each buyer is different, and each property is different so often value is more determined by what the property is worth to a specific buyer.

Recent Sales

RayWhite.

Subject property: 29 Hollywood Avenue, Titirangi, Auckland

Prepared on: 3 August 2023

286 Huia Road, Titirangi, Auckland

3 ₽ 1 → 3 ₽



Last Sold Capital Value Land Value Improvements \$680.000 Land Use

\$960,000 - 10 Jul 23 \$1,150,000 - 01 Jun 21 \$470,000 - 01 Jun 21

Residence

Land Area 1,171 m² Floor Area $90 \, \text{m}^2$ Roof Steel/G-Iron

Walls Wood (incl Weatherboard)

Building Age 1980-1989

19 Taraire Road, Titirangi, Auckland

3 ₽ 2 → 4 ₽



Last Sold Capital Value Land Value Improvements \$640,000 Land Use

\$1,020,000 - 30 May 23 \$1,150,000 - 01 Jun 21 \$510,000 - 01 Jun 21 Residence

Land Area 1,490 m² Floor Area 200 m² Roof Steel/G-Iron Walls Brick

Building Age 1970-1979

307 Huia Road, Titirangi, Auckland

3 ➡ 1 → 6 ➡



Last Sold Capital Value Land Value Improvements \$590,000 Land Use

\$970.000 - 05 Jul 23 \$1.100.000 - 01 Jun 21 \$510,000 - 01 Jun 21 Residence

Land Area 1.608 m² Floor Area 150 m² Roof Steel/G-Iron Walls Fibre Cement **Building Age** 1960-1969

49 Tainui Road, Titirangi, Auckland

3 = 1 → 2 =



Last Sold Capital Value Land Value Improvements \$720,000 Land Use

\$1,030,000 - 17 May 23 \$1,150,000 - 01 Jun 21 \$430,000 - 01 Jun 21 Residence

Land Area 822 m² Floor Area 160 m² Roof Steel/G-Iron Walls

Wood (incl Weatherboard)

Building Age 1970-1979

Recent Sales

RayWhite.

Subject property: 29 Hollywood Avenue, Titirangi, Auckland

Prepared on: 3 August 2023

15 Huia Road, Titirangi, Auckland

 $3 \rightleftharpoons 2 \rightarrow$



Last Sold Capital Value Land Value Improvements \$410.000 Land Use

\$1,140,000 - 15 May 23 \$1,050,000 - 01 Jun 21 \$640,000 - 01 Jun 21 Residence

Land Area 932 m² Floor Area 110 m² Roof Steel/G-Iron Walls

Wood (incl Weatherboard)

1920-1929 **Building Age**

114 Scenic Drive, Titirangi, Auckland

3 ⇌ 2 ⇌ 6 🖨



Last Sold Capital Value Land Value Improvements \$360,000 Land Use Land Area

\$1,107,000 - 05 Apr 23 \$1,250,000 - 01 Jun 21 \$890,000 - 01 Jun 21 Residence 1,027 m²

Floor Area 120 m² Roof Steel/G-Iron

Walls Wood (incl Weatherboard) **Building Age** Prior to 1920 - exact age

unknown

238 Scenic Drive, Titirangi, Auckland

3 ₽ 1 → 6 ₽



Last Sold \$1,220,000 - 19 May 23 Capital Value \$1,225,000 - 01 Jun 21 Land Value \$550,000 - 01 Jun 21 Improvements \$675,000 Land Use Residence

Land Area 2.036 m² Floor Area 123 m² Tile Profile Roof Walls Brick Building Age 1960-1969

Residential Insights



Subject property: 29 Hollywood Avenue, Titirangi, Auckland

Prepared on: 3 August 2023

Suburb: Titirangi

Number of Sales



	Last 3 Months	Last 6 Months	Last 12 Months
Number of Sales	30	48	123
Percentage of Titirangi's Properties Sold	0.61%	0.97%	2.48%

Sale Performance

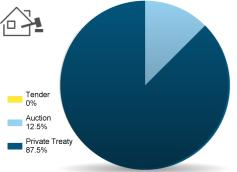


	June 2023	June 2022	% C	hange		Jul 2023
Median Days To Sell	90	38		137%	Average Valuation	\$
Median Sale Price	\$1,015,000	\$1,250,000	▼	19%	Median List Price	NA

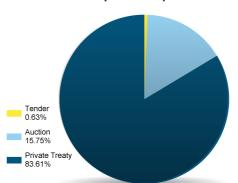
MrYyNT A O

Sale Types in June 2023

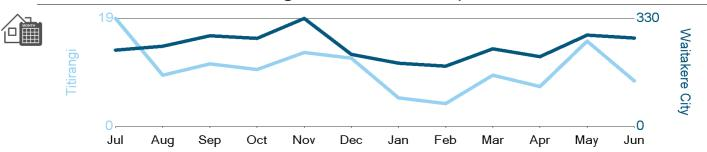




Auckland Super City



Number of Sales/Month in Titirangi and Waitakere City



 $Sources: REINZ, Headway \, Systems \, Ltd., Custom \, Software \, Ltd.$

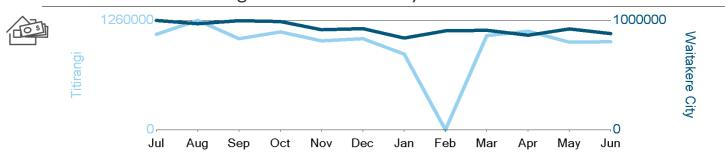
Residential Insights

RayWhite.

Subject property: 29 Hollywood Avenue, Titirangi, Auckland

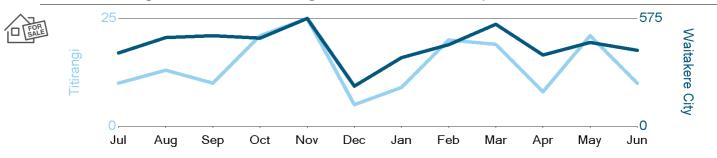
Prepared on: 3 August 2023

Median Sale Price in Titirangi and Waitakere City



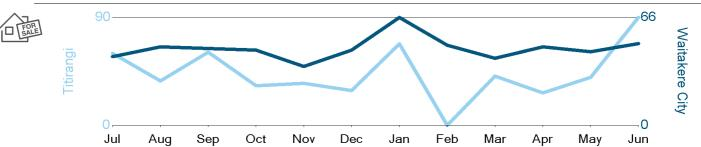
Sources: REINZ, Headway Systems Ltd., Custom Software Ltd.

Number of Listings/Month in Titirangi and Waitakere City



Sources: REINZ, Headway Systems Ltd., Custom Software Ltd., Realestate.co.nz

Median Days to Sell in Titirangi and Waitakere City



Sources: REINZ, Headway Systems Ltd., Custom Software Ltd.

Residential Insights



Subject property: 29 Hollywood Avenue, Titirangi, Auckland

Prepared on: 3 August 2023

Census Data for Titirangi

Age Broad Levels



Age	Titirangi
0-14	20%
15-29	15%
30-49	27%
50-64	23%
65+	14%

Family Type



Family Type	Titirangi
Couple (no kids)	27%
Couple (with kids)	65%
Solo parent	9%

Ownership



Ownership	Titirangi
Own or Partly Own	65%
Held in a Family Trust	22%
Do not own and do not hold in a family trust	14%
Not elsewhere included*	0%

Number of Bedrooms



Bedrooms	Titirangi
One bedroom	3%
Two bedrooms	13%
Three bedrooms	40%
Four bedrooms	32%
Five or more bedrooms	11%
Total dwellings stated	1404
Not elsewhere included*	0%

Data captured from New Zealand's 2018 Census of Population and Dwellings.

^{*} Not elsewhere included is used in some outputs for a combination of residuals, such as not stated, response outside scope, response unidentifiable, refused to answer, and don't know.